How to add shipping channel for eBay e-Express & EC-Ship

22. ID. 22: 411 | 22: 22. | 22. | 22. | Wed, Jan 4, 2023 3:20 PM

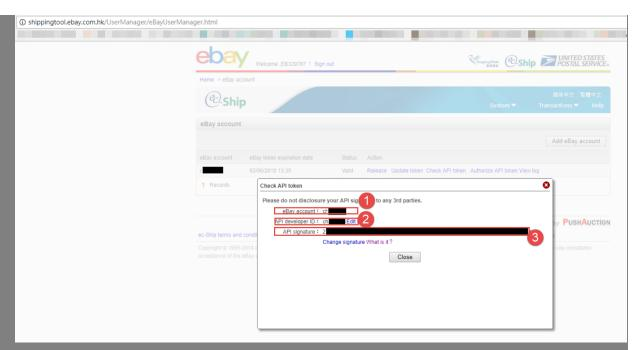
How to add shipping channel for

eBay e-Express & EC-Ship

- 1. eBay e-Express account link up
- 2. Hong Kong Post EC-Ship account link up
- 1. eBay e-Express account link up
 - 1. Link up e-Express account: Please go to the page below

https://shippingtool.ebay.com.hk/UserManager/eBayUserManager.html

Please use the info in the capture to complete SoldEazy shipping channel account link-up

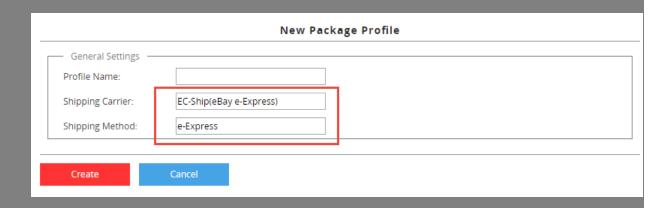


2. Create package profile using E-Express account

Please go to **ShipEazy > Package Profile**, click create package profile and select shipping carrier & shipping method like below

Shipping Carrier: EC-Ship(eBay e-Express)

Shipping Method: e-Express

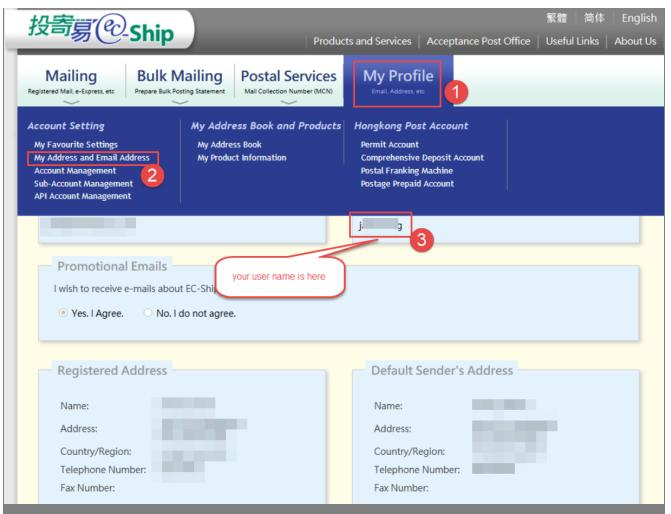


2. Hong Kong Post EC-Ship account link up

Please input your username or email address when adding a shipping channel in SoldEazy,

EC-Ship has two sets of accounts: Hongkong Post ID and EC-Ship Username. Please find from your EC-ship portal to understand your account type and link up with SoldEazy accordingly.

if you do not know your username, please refer to the capture below



Please use the user name to complete link-up process in SoldEazy, you will receive an email in the EC-Ship account registered email, **please click the verification link in the email in time**, or the process may fail.

Because an EC-Ship account can only be used for linking up once only, **please do not remove your EC-Ship account in Shipping Channel**, or this account may be invalid after being deleted, you might need to go to Hong Kong Post website to register a new EC-Ship account for linking up.

Fin

222 : Holistic Tech - Fri, Jun 15, 2018 1:40 PM. 222222 11245 2