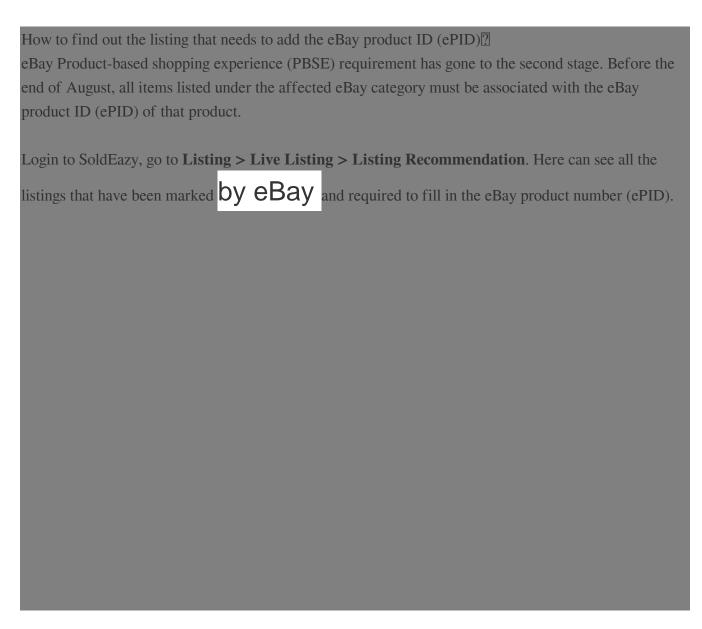
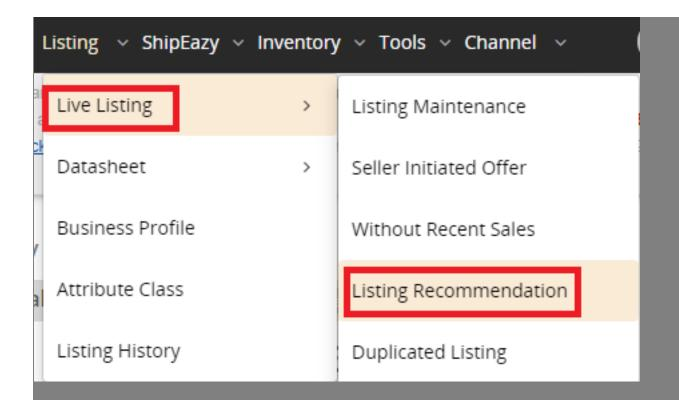
How to find out the listing that needs to add the eBay product ID (ePID)?

How to find out the listing that needs to add the eBay product ID (ePID)
<a>□

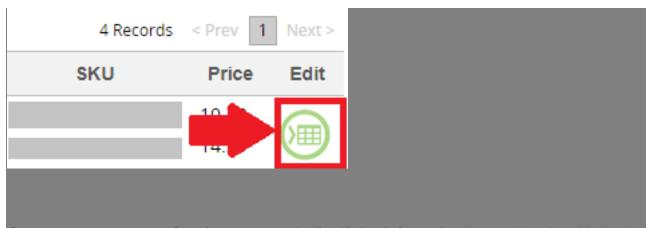




All the live listings included eBay listing recommendation will have a red warning icon



The user can directly click the green icon on the right and go to edit datasheet.



Or you can use <Export> function to export the live listing information that needs to be added ePID, and then revise the adding in the local datasheet



**If the <Listing Recommendation> page does not display the listing message that needs to add ePID, and you have received the eBay warning in eBay backend, it means that eBay does not response the corresponding data via the API (Data interface used by third-party services). As the third-party services cannot receive relevant message actively, you may need to directly apply for and fill in ePID according to the listing ID mentioned in eBay warning. You can refer to this article

https://www.soldeazy.com/support/article.php?id=766&oid=16

Fin

[2] : Holistic Tech - Mon, Jul 27, 2020 12:03 PM. [2] [2] 2 3534 [2]

?!?URL: https://www.soldeazy.com/support/article.php?id=765